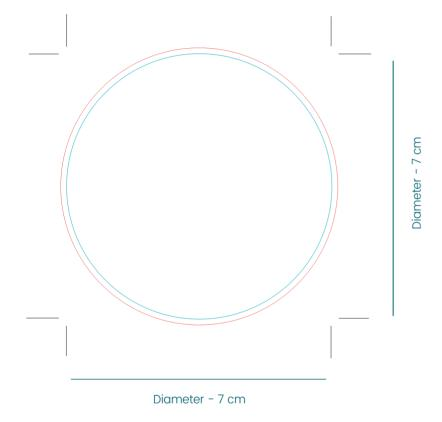
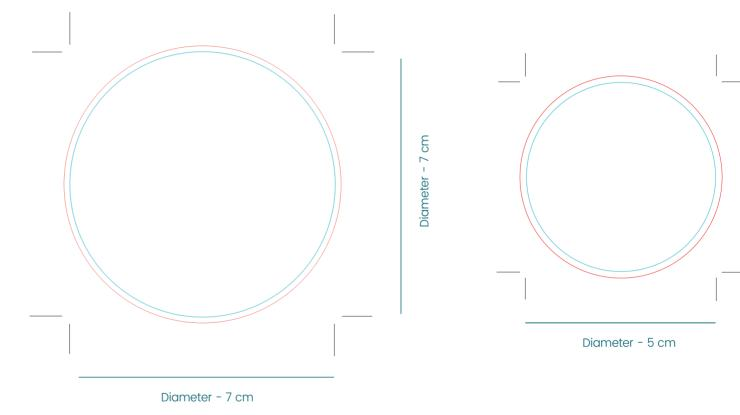
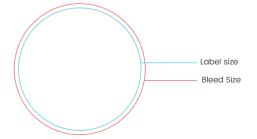
## Carton Water 33 cl

Sticker label 1 side



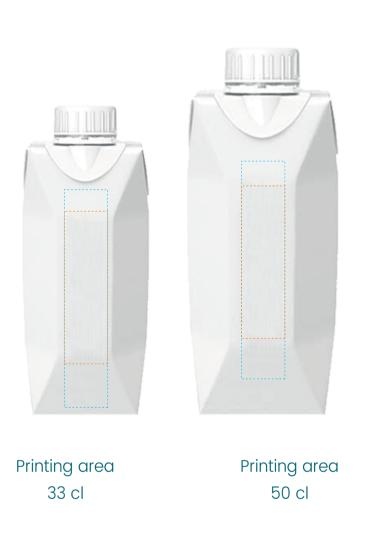
Sticker label 2 sides





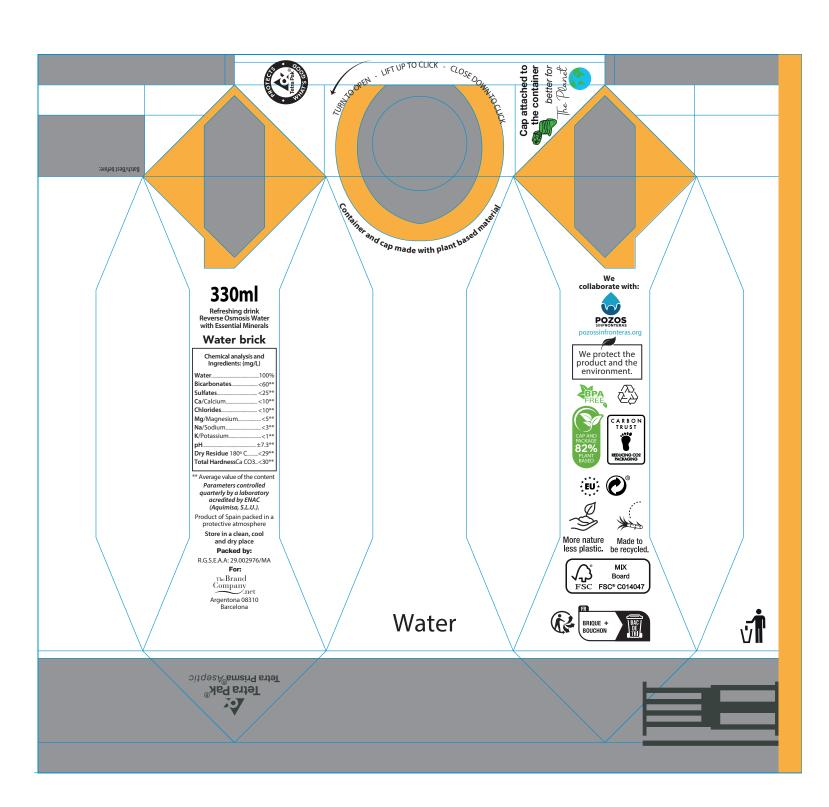
Diameter - 5 cm

# Carton Water 33 cl y 50 cl - Direct printing



Printing area four-color Printing area 1 color 7 cm 10 cm 2 cm 2 cm

#### Carton Water 33 cl - Water ECO - Full color



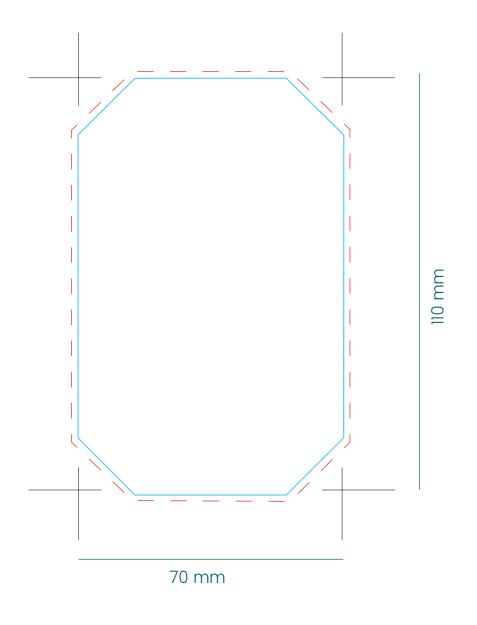
## **REMEBER:**

#### We will need 2 design files:

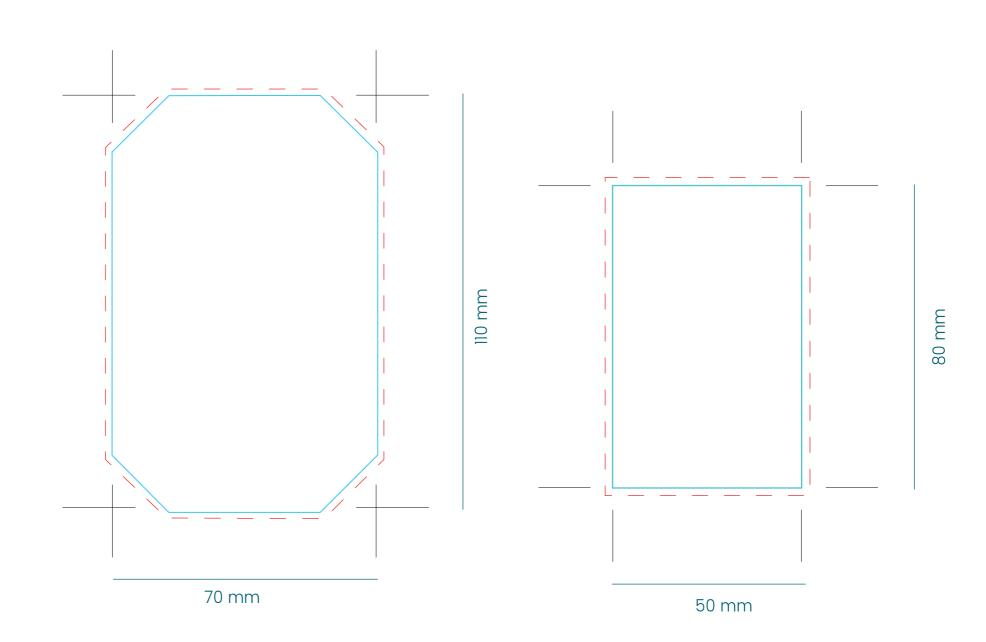
- 1. Open with all the images in LAYER. Attach the FONTS that are used in development (All editable), that are used in development (All editable).
- 2. Another file, vectorized.
- 3. Please keep the "KEYLINES" LAYER how you receive it.
- You can change the placement and color / size of the textsas long as they have a minimum size of 7pt.
- If you are going to make a background with a photograph or a plot, the letters in white should have a frame or profile around. We can do that us for you.
- The logos are optional (except the logos: recycled, FSC and tetra pack). They can be put in B / W or not.
- The seal of collaboration with Pozos sin Fronteras (Wells without Borders) is optional.
- You could add a phrase such as the one suggested here "We collaborate with" or add another of your choice.
- 4. Remove the Triman logo if you are not going to France

Carton Water 50 cl

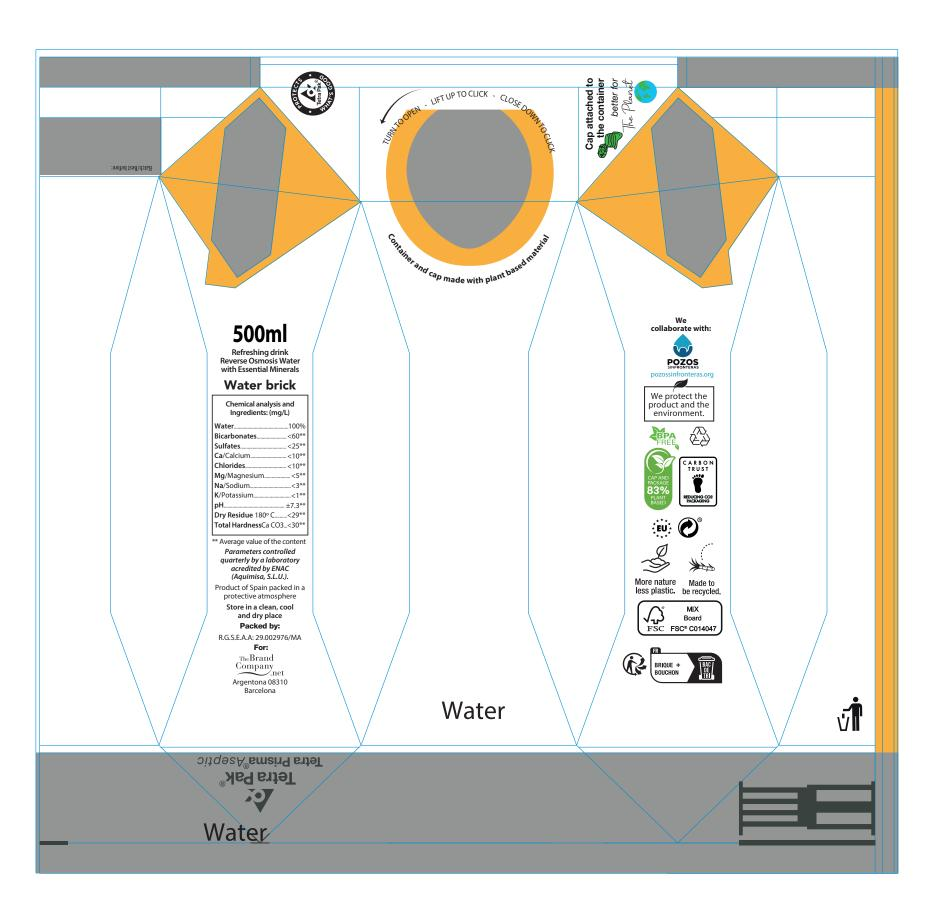
Sticker label 1 side



Sticker label 2 sides



#### Brick of water 50cl - Full color



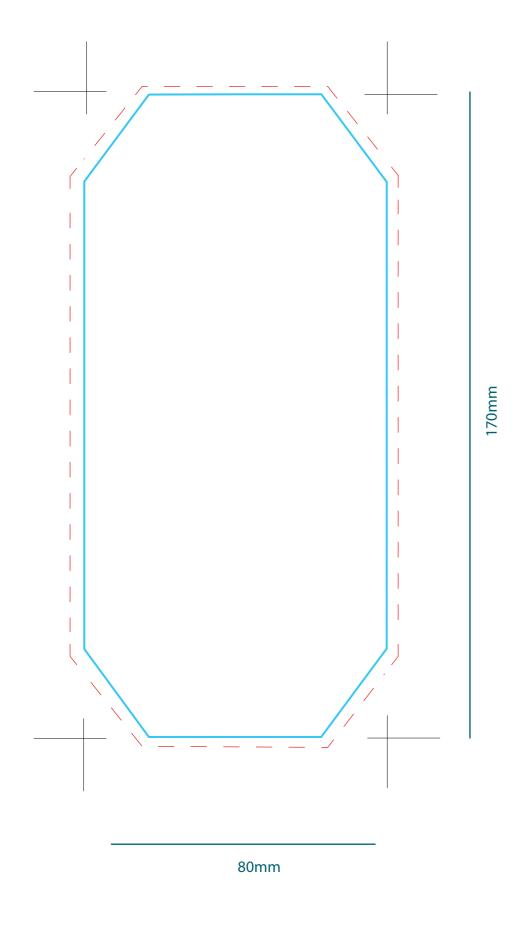
## **REMEBER:**

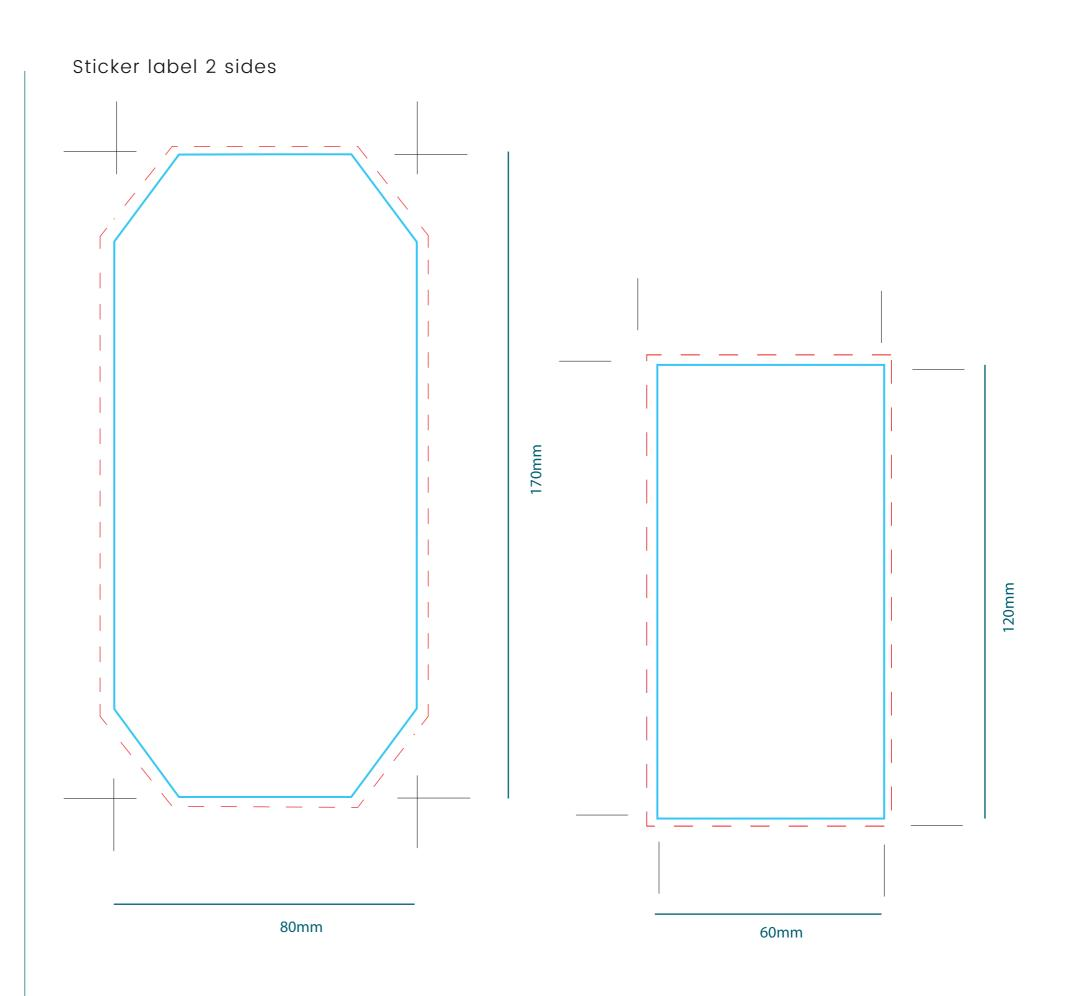
### We will need 2 design files:

- 1. Open with all the images in LAYER. Attach the FONTS that are used in development (All editable), that are used in development (All editable).
- 2. Another file, vectorized.
- 3. Please keep the "KEYLINES" LAYER how you receive it.
- You can change the placement and color / size of the textsas long as they have a minimum size of 7pt.
- If you are going to make a background with a photograph or a plot, the letters in white should have a frame or profile around. We can do that us for you.
- The logos are optional (except the logos: recycled, FSC and tetra pack). They can be put in B / W or not.
- The seal of collaboration with Pozos sin Fronteras (Wells without Borders) is optional.
- You could add a phrase such as the one suggested here "We collaborate with" or add another of your choice.
- 4. Remove the Triman logo if you are not going to France

Carton Water 1 litro

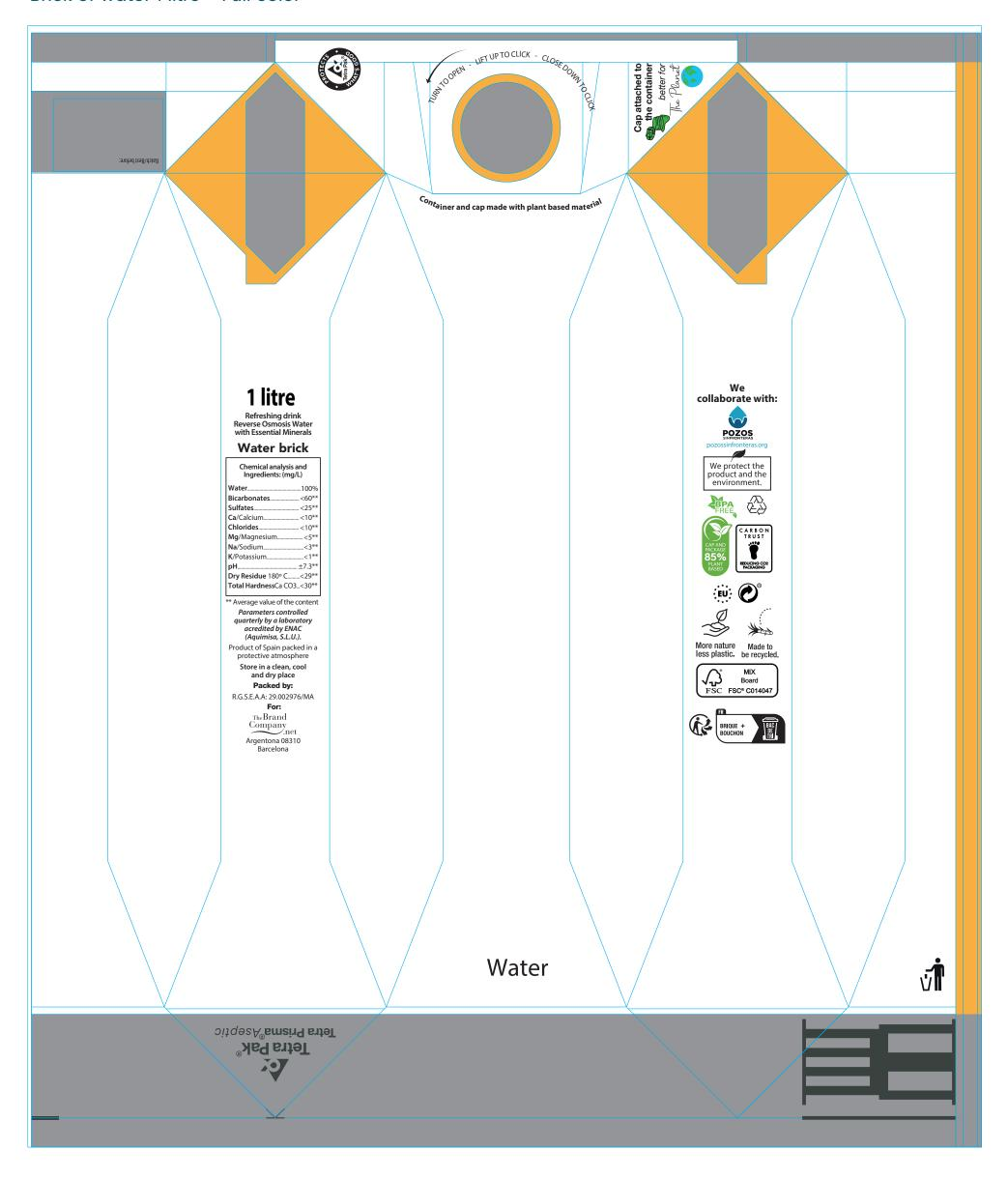
Sticker label 1 side





**160 7 – 7** 

#### Brick of water 1 litre - Full color



# **REMEBER:**

#### We will need 2 design files:

- 1. Open with all the images in LAYER. Attach the FONTS that are used in development (All editable), that are used in development (All editable).
- 2. Another file, vectorized.
- 3. Please keep the "KEYLINES" LAYER how you receive it.
- You can change the placement and color / size of the textsas long as they have a minimum size of 7pt.
- If you are going to make a background with a photograph or a plot, the letters in white should have a frame or profile around. We can do that us for you.
- The logos are optional (except the logos: recycled, FSC and tetra pack). They can be put in B / W or not.
- The seal of collaboration with Pozos sin Fronteras (Wells without Borders) is optional.
- You could add a phrase such as the one suggested here "We collaborate with" or add another of your choice.
- 4. Remove the Triman logo if you are not going to France